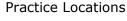
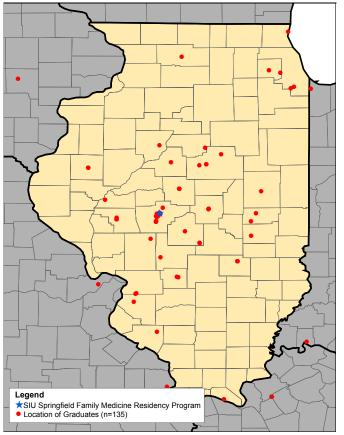
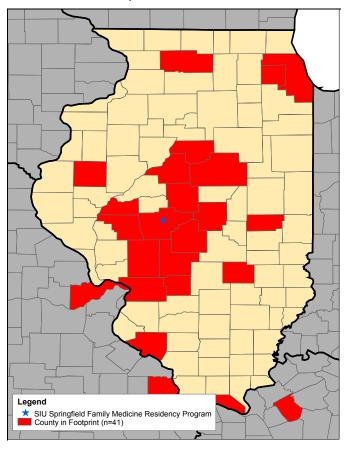
## SIU SPRINGFIELD FAMILY MEDICINE RESIDENCY PROGRAM FACT SHEET





§Footprint



Graduate Practice Characteristics: 135 Graduates

| Practicing in | Graduates  | Graduates     | Graduates  | Graduates      |
|---------------|------------|---------------|------------|----------------|
| Illinois      | Practicing | Practicing in | Practicing | Practicing in  |
|               | in         | Illinois      | in Rural   | Rural Illinois |
|               | HPSA's*    | HPSA's        | Areas      |                |
| 76 (56%)      | 31 (23%)   | 8 (6%)        | 43 (32%)   | 22 (16%)       |

Produced by the Robert Graham Center: Policy Studies in Family Medicine and Primary Care This document is one in a series of fact sheets on family medicine residency programs.

§Footprint: Includes counties with the most grads per county (70% of total grads).

Primary Care Health Professional Shortage Area

Sources: AAFP, AMA, ACGME

